

# International Journal of Modern Engineering and Research Technology

Website: http://www.ijmert.org

Email: editor.ijmert@gmail.com

ISSN: 2348-8565 (Online)

# Efficient Approach for Improving Congestion in Wireless Sensor Network Using Leach Protocol

# Akanksha Nema

M. Tech. Research Scholar Takshshila Institute of Engineering & Technology Jabalpur (M.P.), [INDIA] Email: skyakankshanema@rediffmail.com

#### **ABSTRACT**

Wireless sensor network (WSN) is a social occasion of sensor hubs for checking and recording the movements recognized by them and sends it to base station for furthermore consider. This procedure disperses loads of framework essentialness and hubs have limited power, from now on they start passing on and reduce the framework lifetime. To deal with this issue various imperativeness capable estimations were introduced and LEACH is one of them. Deplete takes after a bundle head (CH) assurance contrive, organize is isolated into many gathering and each cluster has a gathering set out toward a round and for the accompanying round new gathering head is picked. In any case, sooner or later it gives off an impression of being unnecessary in light of the way that CH have sufficient essentialness to coordinate the accompanying round. This issue is the base of the recommendation where an adjustment in the pack head assurance plot and the power utilization of the framework is done which moreover extend the framework lifetime and make the count essentialness capable and the computation is named as E-LEACH. In this proposition, it is exhibited that CH decision relies upon the breaking point regard; if the edge regard is more unmistakable than ordinary essentialness then no decision of gathering head is being done. The power level

# Deepak Agrawal

Assistant Professor
Department of Computer Science Engineering
Takshshila Institute of Engineering & Technology
Jabalpur (M.P.), [INDIA]
Email: deepakagrawal@takshshila.org

to each hub is moreover set, if hubs did a between assemble correspondence then high power level is apportioned in light of the fact that around then CH needs to talk with base station which asks for more power and for intra-cluster correspondence low power level is allotted. In this way organize essentialness is being balanced and augment the framework life time which is showed up in our proliferation comes to fruition. The paper shows vast improvement over basic-LEACH through simulation in MATLAB.

**Keywords:**— Wireless sensor network (WSN), cluster head (CH), LEACH (Low Energy Adaptive Clustering Hierarchy), E-LEACH, intra-cluster, inter-cluster.

#### I. Introduction

#### Wireless Sensor Network

Wireless sensor network (WSN) [3] alludes to a gathering of sensor hubs scattered in a zone to screen the natural conditions and record them and send it to a focal area for encourage examination and study. WSN is likewise called Sensor net [4] or installed sensor organize.

A Wireless sensor network [6] has any number of sensor hubs from a couple of hundreds to thousands. Sensor hub is gear that comprise a radio handset alongside a receiving wire, a

small scale controller, an electronic circuit, and a vitality source (i.e. battery).

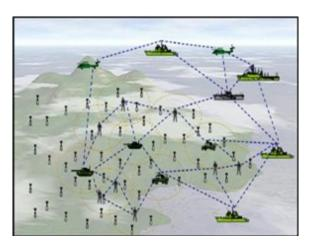


Figure 1. Wireless Sensor Network

The span of the sensor hubs can likewise run from the measure of bit of sugar to a size of phone. Costs of sensor hubs may change from couple of pennies to a large number of dollars which depends on the usefulness parameters of sensor like vitality utilization, computational speed rate, transmission capacity, and memory. Each hub in the system detects the ecological changes and passes this data to different hubs with the goal that progressions are in learning of each other hub. Sensor hubs are incredible for sending in threatening condition or huge geological territories. As huge number of sensor hubs are typically conveyed on remote and difficult to reach places. Arrangement and support is simple and adaptable.

# Applications of Wireless Sensor Network

Remote sensor organize is well known territory for specialists since it manages such a large number of uses. Significant applications are talked about beneath with the assistance of figure 1.4.

Military application [7] incorporates observing the interruption location at the fringes and recognition of atomic assaults. Any adjustment in condition is distinguished and educated by the gear's held in the system. Commercial and mechanical application [7] incorporates machine wellbeing checking, process observing, squander observing and ecological control in modern and office structures, stock control, vehicle following and recognition, activity stream reconnaissance.

Ecological and natural surroundings checking [7][8] incorporates air contamination observing, water quality checking, microclimates, landslide detection, forest fire detection, flood detection, precision agriculture, acoustic detection.

# Research Issues in wireless sensor network [9]

# Real world protocol

Most of the WSN arrangements in certifiable give unclear outcomes. Along these lines, the plan to enhance this issue is to build up better model and imagine some system conventions for remote correspondence so they confront this present reality challenges. What's more, a short time later test them in certifiable settings.

# Real time

This likewise a noteworthy issue and the greater part of the conventions disregard continuous and add suppositions to process the work quicker with a specific end goal to meet the due dates.

# Programming reflection

A developer for the most part manages inquiries written in a SQL-like arrangement. In any case, genuine information issues, for example, probabilistic information, different levels of trust in information and absent or late information once in a while make the SQL worldview lacking. It is likely that no programming reflection for WSN will exist. Or maybe, various arrangements will rise, each better for specific spaces.

#### Power Administration

Moderate advance in expanding the battery life or limit makes an issue in building up the remote system. As the hubs in the system impart remotely and there is no wired power source with them so it is expected to build battery limit as the substitution of battery in antagonistic condition.

#### II. RELATED WORK

LEACH [12][13] is characterized as low vitality versatile bunching pecking order. In this convention a head is picked among an arrangement of hub arbitrarily and that hub is then called to be group head (CH). In the event that every hub sends the information to base station then most extreme of system vitality gets squandered for transmission so to defeat this overhead a hub is picked as a head and all other hub sends their information to head (CH) and this decreases the vitality heap of the system. Scarcely any fundamental element of LEACH are pressure of information before sending it to sink hub, arbitrary choice of group head and most critical is to keep up a coappointment between non CH hubs and CH hub

CH is decided to the hub which capable than other hub in each viewpoint on the grounds that CH is the hub which needs to speak with all other ordinary hubs in the bunch which are set inaccessible in the group. Drain is a convention which changes the CH occasionally in light of the fact that vitality of bunch head turns out to be low while speaking with different hubs after one round so swap of CH is improved the situation the following round. Assignment of CH is to pack the information gathered by typical hubs of a similar group and send that total information to the sink hub or base station. Information accumulation is brought together and intermittently. However the issue is information is not required intermittently and a ton of vitality is because of superfluous squandered

information. Filter [12] performs in two stages 1) Setup state and 2) enduring stage.

#### MR-LEACH

Multi-hop steering LEACH partitions the system into layers of groups and for each bunch, CH is picked. CH of upper most level (Chosen by Base station) [15] goes about as director for them and guides them to course the information towards the base station. CHs in MR-LEACH go about as accumulation hub as well as go about as transferring hubs to course the information to the base station. Before revelation of MR-LEACH, a few conventions were found which takes after the multi-bounce directing with unequal dividing of groups. This sort of apportioning makes an issue in booking on account of unequal bunches. To take care of this issue CSMA (transporter sense numerous entrance) [15] is utilized which is very costly in examination with TDMA.

# **Balanced LEACH**

Selection of CH depends on the leftover vitality of the hubs. On the off chance that the quantity of CH in the system is not exactly n\*p [16] then a clock is made and right now interim a promotion for CH is send among the hubs of the group yet in the event that the clock lapses at that point change to CH and again communicate for CH notice. In the event that the quantity of CH is at least n\*p at that point arranging of CH is done in light of the leftover vitality [17] and the CHs which have remaining vitality not as much as normal vitality must take out from the CHs list.

# Re-cluster LEACH[18]

Basic-LEACH protocol is a single hop protocol and it doesn't consider the remaining energy of the node. It just selects the CH from whole network in every round, while in recluster LEACH CH is selected inside the same cluster for each round. But the main difference between LEACH and re-cluster LEACH is the

procedure to make the clusters. Re-cluster LEACH forms the clusters based on the node density in an area. After formation of cluster and selection of CH, data transmission is done based on CSMA/CD instead of TDMA.

#### LEACH-C

In incorporated LEACH [19] in the wake of bunching, every hub sends its lingering vitality and their ID to the construct station and situated in light of the higher remaining vitality base station chooses the CH. This the significant contrast between essential LEACH and LEACH-C[20], CH choice is not inside the bunch but rather outside the group by the base station. Henceforth base station knows about each hub in the system and subsequent to picking the CH, base station communicate the ID of CH, so those individuals from group think about their CH. It uses GPS technique to get the location of nodes but it is not robust.

# III. PROPOSED WORK AND RESULT

# Proposed Algorithm:

Initialize ERECF (); // Initialize the ERECF module Nodes [] = get Nodes (); // Get all the Nodes in the Network

Num Cluster = calculate Clusters (Nodes>count); // Calculate the Required amount of clusters needed

CHs [] = calculate Initialize CH (Nodes, Num Cluster);

# // Calculate Initial Clusters

# // Begin Super Loop

While (true)

Index = 0:

For each (Cluster in Nodes->get Clusters (Num Clusters))

// Calculate Probability

P [] = calculate Probability Use Residual Energy (Cluster);

Node Id = maximum(P);

# // Select the node with maximum Probability

CHs [Index] = Node Id; Index = Index + 1;

End for each

#### // Transmission Phase

Energy Consumed = get Energy (PACKET SIZE);

# // Calculate Energy to send this Packet

If (Energy Consumed > threshold) Paths [] = Calculate Splits ();

# //Calculate the Splits and store in a list

For each (path in Paths)

Packets [] = get Packets (Paths->count);

# // Get Packets equal to number of paths

For each (packet in Nodes->get Packets ())

Send Packet (packet, path);

# // Send the Packet to selected path End for each

End for each

End if End While

#### IV. RESULTS

This represent the number of nodes in simulation area for communication over the boundaries with cluster head.

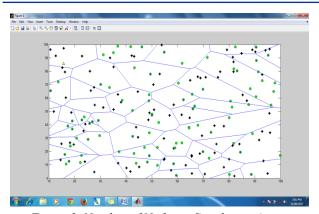


Figure 2. Number of Nodes in Simulation Area

#### V. COMPARISON GRAPH

This diagram demonstrate examination between fundamental LEACH with E-LEACH concerning number of bundles send to base station in setting with blockage probabilities it indicates E LEACH perform reliably as contrast with Basic LEACH.

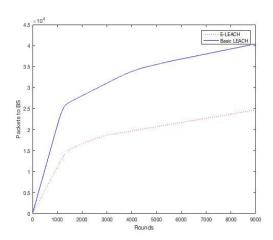


Figure 3. Comparison Graph

#### VI. CONCLUSION

Demand of vitality productive conventions are dependably in for remote sensor systems. An arrangement of vitality effective conventions (LEACH and its assortment) has been considered and discover holes among them. Subsequent to discovering holes a calculation has been proposed which is named as power-LEACH. The change is because of finding a typical hole i.e. choice of CH in each round. Amid reenactment of E LEACH with the

current two variants i.e. adjusted LEACH and fundamental LEACH, E LEACH demonstrates tremendous change over them. The system life is computed by the quantity of rounds the hubs in the systems are alive. After reproduction of E LEACH its demonstrates a change of 51.95% and 47.19% over essential LEACH and adjusted LEACH separately. It is realized that higher the vitality utilization, most exceedingly terrible the calculation is. E LEACH indicates critical change of 20% and 10% over fundamental and adjusted LEACH. For measuring a calculation is great or not, analysts figure the lingering vitality. In the event that the measure of leftover vitality is high, at that point lifetime of system is additionally high. Around 47.82% and 39.13% of change is recorded over fundamental and adjusted LEACH. 92.4% and 92.5% change is recorded for intra bunch correspondence in E LEACH over other two variants.

# **REFERENCES:**

- [1] T.S. Andrew, W.J. David, Introduction in Computer Networks, 5th ed. Netherlands, WA: Pearson, 2015,ch. 1,sec.1, pp. 2.
- [2] https://www.google.co.in/search? hl=en&site=imghp&tbm=isch&sourc e=hp&biw accessed on 25/4/2015.
- [3] www.ent.mrt.ac.lk/dialog/documents/ ERU-2-wsn accessed on 5/3/2014.
- [4] http://www.springerreference.com/docs/html/chapterdbid/63462.html accessed on 20/4/2016.
- [5] https://www.google.co.in/search? q=wireless+sensor+network&espv=2 10&es\_sm accessed on 17/4/2014.
- [6] http://www.techopedia.com/definition/25651/wireless-sensor-network-wsn accessed on 30/4/2014.

- [7] T. Arampatzis, J. Lygeros, S. Manesis, "A Survey of Applications of Wireless Sensors and Wireless Sensor Networks," *Proceedings of the 13th Mediterranean Conference on Control and Automation, IEEE*, pp. 719-724, 2015.
- [8] N. Xu, A Survey of Sensor Network Applications, http://courses.cs.tamu.edu/rabi/cpsc617/resources/sensor%20nw-survey.pdf accessed on 30/4/2013.
- [9] J. Stankovic, "Research Challenges for Wireless Sensor Networks," *University of Virginia*, 2015.
- [10] P. Kumar, M.P. Singh, "A Review of Protocols In Wireless Sensor Network," *International Journal of Engineering Research & Technology*, vol. 1, no. 4, pp. 1-13, 2014.
- [11] J. A. Al-Karaki, A.E. Kamal, "Routing Techniques in Wireless Sensor Networks: A Survey\*," *ICUBE initiative of Iowa State University, Ames, IA 50011*, 2012.
- [12] W. Heinzelman, A. Chandrakasan, H. Balakrishnan, "Energy-Efficient Communication Protocol for Wireless Microsensor Networks," *Proc. of 33rd Hawaii International Conference on System Sciences*, 2014.

- [13] J. Zheng, A. Jamalipour, "Wireless sensor Network: a networking perspective," *WILEY publication*, ch.4, sec 4.3.1, pp.73-77.
- [14] M.S. Ali, et al., "ALEACH: Advanced LEACH Routing Protocol for Wireless Microsensor Networks," 5th International Conference on Electrical and Computer Engineering, 2015.
- [15] M.O. Farooq, et al., "MR-LEACH: Multi-hop Routing with Low Energy Adaptive Clustering Hierarchy," 4th International Conference on Sensor Technologies and Application, 2014.
- [16] M. Tong, M. Tang, "LEACH-B: An Improved LEACH Protocol for Wireless Sensor Network," 6th International Conference on Wireless Communications Networking and Mobile Computing (WiCOM), IEEE, 2014.
- [17] J. Wan, D. Yuan, "A Review of Routing Protocols in Wireless Sensor Networks," *IEEE*, 2014.
- [18] G. Yi, S. Guiling, et al., "Recluster-LEACH: A Recluster Control Algorithm based on Density for Wireless Sensor Network," 2nd International Conference on Power Electronics and Intelligent Transportation system, IEEE, 2015.

\* \* \* \* \*