



International Journal of Modern Engineering and Research Technology

Website: http://www.ijmert.org

Email: editor.ijmert@gmail.com

Analysis of Internet of Things Sensing In Health Care with Cloud Based Processing and Patient Monitoring Using Arduino

Battu Manikumar

Research Scholar, Department of Electronics & Communication Engg. Madhav University Sirohi, (Rajasthan) [INDIA] Email: manikumar.battu@gmail.com

ABSTRACT

The Internet of things (IoT) is the network of physical devices, vehicles, home appliances, and other items embedded with electronics, software, sensors, actuators, and connectivity which enables these things to connect, collect and exchange data. Among the panoply of uses empowered by the Internet of Things (IoT), brilliant and associated medicinal services is a especially critical one. Arranged sensors, either worn on the body or inserted in our living surroundings, make conceivable the social event of rich data demonstrative of our physical and psychological wellness. Caught on a persistent premise, accumulated, and successfully mined, such data can achieve a positive transformative change in the medicinal services scene. Specifically, the accessibility of information at up to this point unheard of scales and transient longitudes combined with another age of wise preparing calculations can: (an) encourage an advancement in the routine with regards to medication, from the current post facto analyze and treat receptive worldview, to a proactive system for guess of sicknesses at an early stage, combined with counteractive action, fix, furthermore, by and large administration of wellbeing rather than infection, (b) empower personalization of treatment and administration choices focused on especially to the particular conditions and

Sriram Singla

Professor, Department of Electronics & Communication Engg. Madhav University Sirohi, (Rajasthan) [INDIA] Email: researchmadhav16@gmail.com

needs of the individual, and (c) help diminish the expense of medicinal services while all the while enhancing results. In this paper, we feature the chances and difficulties for IoT in understanding this Internet of things to come of human services.

Keywords:— Remote health monitoring; IoT; Visualization; Analytics, Patient Monitoring system.

I. INTRODUCTION

Ongoing years have seen rising а enthusiasm for wearable sensors furthermore, today a few gadgets are accessible industrially [1]for [3] individual medicinal services, wellness, and movement mindfulness. In expansion to the specialty recreational wellness field took into account by flow gadgets, analysts have likewise thought about applications of such innovations in clinical applications in remote wellbeing checking frameworks for long haul recording, administration and clinical access to patient's physiological data [4]– [8]. In light of current mechanical patterns, one can promptly envision a period sooner rather than later when your routine physical examination is gone before by a two- multi day time of persistent physiological observing utilizing economical wearable sensors. Over this interim, the sensors would persistently



record signals associated with your key physiological parameters and transfer the subsequent information to a database connected with your well being records. When you appear for your physical examination, the specialist has accessible not just customary center/lab-test based static estimations of your physiological and metabolic state, yet in addition the considerably more extravagant longitudinal record given by the sensors. Utilizing the accessible information, and helped by decision support system that additionally approach an expansive corpus of perception information for different people, the specialist can make a greatly improved forecast for your wellbeing and prescribe treatment, early mediation, and way of life decisions that are especially successful in enhancing the nature of your wellbeing. Such a troublesome innovation could have a transformative affect on worldwide social insurance frameworks and radically lessen social insurance costs and enhance speed and precision for judgments. Mechanically, the vision introduced in the previous section has been doable for a couple of years now. However, wearable sensors have, up to this point, had little effect on the current clinical routine with regards to prescription.

II. PATIENT MONITORING SYSTEM USING ESP8266 AND ARDUINO

Health monitoring is the major problem in today's world. Due to lack of proper health monitoring, patient suffer from serious health issues. There are lots of IoT devices now days to monitor the health of patient over internet. Health experts are also taking advantage of these smart devices to keep an eye on their patients. With tons of new healthcare technology start-ups, IoT is rapidly revolutionizing the healthcare industry.




Figure 1: IoT based Patient Monitoring system using Arduino

2.1 Components:

IoT based Health Monitoring System which records the patient heart beat rate and body temperature and also send an email/ SMS alert whenever those readings goes beyond critical values. Pulse rate and body temperature readings are recorded over Thing Speak and Google sheets so that patient health can be monitored from anywhere in the world over internet. A panic will also be attached so that patient can press it on emergency to send email/ sms to their relatives. Components used are

2.1.1 Pulse Rate Sensor

Pulse Sensor is a well-designed plug-andplay heart-rate sensor for Arduino. The sensor clips onto a fingertip or earlobe and plugs right into Arduino. It also includes an open-source monitoring app that graphs your pulse in real time. The front of the sensor is the covered with the Heart shape logo. This is the side that makes contact with the skin. On the front you see a small round hole, which is where the LED shines through from the back, and there is also a little square just under the LED. The square is an ambient light sensor, exactly like the

253

one used in cellphones, tablets, and laptops, to adjust the screen brightness in different light conditions. The LED shines light into the fingertip or earlobe, or other capillary tissue, and sensor reads the amount of light that bounces back. That's how it calculates the heart rate. The other side of the sensor is where the rest of the parts are mounted.




Figure 2: Pulse Rate Sensor

2.1.2 LM35 Temperature Sensor

LM35 is a analog linear temperature sensor. Its output is proportional to the temperature (in degree Celsius). The operating temperature range is from -55°C to 150°C. The output voltage varies by 10mV in response to every °C rise or fall in temperature. It can be operated from a 5V as well as 3.3 V supply and the stand by current is less than 60uA.




Figure 3: LM35 Temperature Sensor

2.1.3 ESP8266-01

Most people call ESP8266 as a WIFI module, but it is actually a microcontroller. ESP8266 is the name of the microcontroller developed by Espressif Systems which is a company based out of shanghai. This microcontroller has the ability to perform WIFI related activities hence it is widely used as a WIFI module.



Figure 4: ESP8266-01

III. SYSTEM ARCHITECTURE OF HEALTH MONITORING

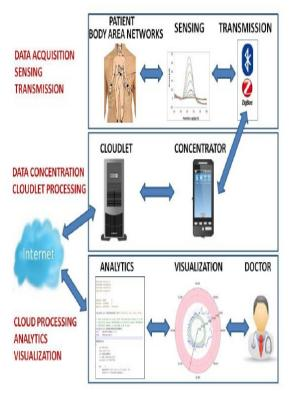


Figure 5: Components of a remote patient monitoring system that is based on an IoT-Cloud architecture.



Data Acquisition is performed by numerous wearable sensors that measure physiological biomarkers, for example, ECG, skin temperature, respiratory rate, EMG muscle action, and walk (pose). The sensors interface with the system however an middle of the road information aggregator or concentrator, which is regularly an advanced mobile phone situated in the region of the patient.

The Data Transmission parts of the system are in charge of passing on accounts of the patient from the patient's home (or any remote area) to the server farm of the Organization (HCO) with Healthcare guaranteed security what's more, protection, in a perfect world in close constant. Regularly, the tangible securing stage is furnished with a short range radio such as Zigbee or low-control Bluetooth, which it uses to exchange sensor information to the concentrator. Amassed information is further transferred to a HCO for long haul stockpiling utilizing Internet availability on the concentrator, ordinarily by means of a cell phone's WiFi or cell information association. Sensors in the information securing part shape an Internet of Things (IoT)- based engineering as each singular sensor's information can be gotten to through the Internet by means of the concentrator [20]. [21]. Regularly а capacity/preparing gadget in region of a versatile customer, here and there alluded to as a cloudlet, is utilized to expand its handling ability at whatever point the nearby portable assets don't satisfy the application's necessities [22]. The cloudlet can be a nearby handling unit, (for example, a work area PC) which is specifically open by the concentrator through WiFi organize. Notwithstanding giving brief capacity before correspondence of information to the cloud, the cloudlet can likewise be utilized for running time basic errands on the patient's amassed information. Additionally,

the cloudlet can be used to transmit the amassed information to the cloud in the event of restrictions on the cell phone, for example, transitory absence of availability or vitality.

Cloud Processing has three remarkable stockpiling, investigation, parts: and perception. The framework is intended for stockpiling long term of patient's biomedical data too helping wellbeing experts with symptomatic data. Cloud based medicinal information stockpiling and the forthright difficulties have been broadly tended to in the writing [23], [24]. Investigation that utilization the sensor information alongside e-Health records that are getting to be predominant can help with determinations and forecasts for various wellbeing conditions and maladies. Furthermore, Representation is a key necessity for any such framework in light of the fact that it is unreasonable to request that doctors pore over the voluminous information or examinations from wearable sensors. Representation strategies that make the information and examinations open to them in a promptly edible arrangement are basic if the wearable sensors are to affect clinical practice.

IV. CONCLUSION

In our paper, we checked on the current state and anticipated future bearings for coordination of remote wellbeing checking advances into the clinical routine with drug. Wearable regards to sensors, especially those outfitted with IoT insight, offer alluring alternatives for empowering perception and recording of information in home and workplaces, over any longer spans than are at present done at office and research center visits. This fortune trove of information. when broke down and introduced to doctors in simple toacclimatize perceptions has the potential for fundamentally enhancing social insurance

255

and decreasing expenses. We featured a few of the difficulties in detecting, examination, and representation that should be tended to before frameworks can be intended for consistent incorporation into clinical practice.

REFERENCES:

- [1] Jawbone Inc., "Jawbone fitness trackers," accessed April 2015. [Online].Available: https:// jawbone.com/up/trackers
- [2] FitBit Inc., "flex: Wireless activity + sleep wristband," accessed April 2015. [Online]. Available: https:// www.fitbit.com/flex
- [3] Apple Inc., "Apple watch," accessed A p r i l 2 0 1 5. [On l i n e]. Available:https://www.apple.com/ watch/
- [4] A. Pantelopoulos and N. Bourbakis, "A survey on wearable sensor-based systems for health monitoring and prognosis," IEEE Trans. Sys., Man, and Cybernetics, Part C: Applic. and Reviews, vol. 40, no. 1, pp. 1–12,Jan 2010.
- [5] D. Son, J. Lee, S. Qiao, R. Ghaffari, J. Kim, J. E. Lee, C. Song, S. J. Kim, D. J. Lee, S. W. Jun, S. Yang, M. Park, J. Shin, K. Do, M. Lee, K. Kang, C. S. Hwang, N. Lu, T. Hyeon and D.-H. Kim, "Multifunctional wearable devices for diagnosis and therapy of movement disorders," Nature Nanotechnology, pp. 1–8, 2014.
- [6] A. Page, O. Kocabas, T. Soyata, M. Aktas, and J.-P. Couderc, "Cloud-Based Privacy-Preserving Remote ECG Monitoring and Surveillance," Annals of Noninvasive Electrocardiology (ANEC), 2014.
 [Online]. Available:http://

dx.doi.org/10.1111/anec.12204

- [7] R. Paradiso, G. Loriga, and N. Taccini, "A wearable health care system based on knitted integrated sensors," IEEE Trans. Info. Tech. in Biomedicine, vol. 9, no. 3, pp. 337– 344, Sept 2005.
- [8] A. Milenkovi, C. Otto, and E. Jovanov, "Wireless sensor networks for personal health monitoring: Issues and an implementation," Comput. Commun., vol. 29, no. 1314, pp. 2521 2533, 2006, wirelsess Senson Networks and Wired/Wireless Internet Communications. [Online]. A v a i l a b l e : h t t p : //www.sciencedirect.com/science/article/pii/S0140366406000508
- [9] M. Bazzani, D. Conzon, A. Scalera, M. Spirito, and C. Trainito, "Enabling the IoT paradigm in e-health solutions through the VIRTUS middleware," in IEEE 11th Int. Conf. on Trust, Security and Privacy in Computing and Com. (TrustCom), June 2012, pp. 1954–1959.
- [10] A. Benharref and M. Serhani, "Novel cloud and SOA-based framework for E-Health monitoring using wireless biosensors," IEEE Journal of Biomed. and Health Inf., vol. 18, no. 1, pp. 46– 55, Jan 2014.
- [11] S. Babu, M. Chandini, P. Lavanya, K. Ganapathy, and V. Vaidehi, "Cloudenabled remote health monitoring system," in Int. Conf. on Recent Trends in Inform. Tech. (ICRTIT), July 2013, pp. 702–707.
- [12] C. Rolim, F. Koch, C. Westphall, J. Werner, A. Fracalossi, and G. Salvador, "A cloud computing solution for patient's data collection in



health care institutions," in Second Int. Conf. on eHealth, Telemedicine, and Social Medicine, ETELEMED '10., Feb 2010, pp. 95–99.

- [13] M. Lan, L. Samy, N. Alshurafa, M.-K. Suh, H. Ghasemzadeh, A. Macabasco-O'Connell, and M. Sarrafzadeh, "Wanda: An end-to-end remote health monitoring and analytics system for heart failure patients," in Proc. of the Conf. on Wireless Health, ser. WH '12. New York, NY, USA: ACM, 2012, pp. 9:1–9:8.
- [14] L. Wei, N. Kumar, V. Lolla, E. Keogh, S. Lonardi, C. Ratanamahatana, and H. Van Herle, "A practical tool for visualizing and data mining medical time series," in Proc. 18th IEEE Symposium on Computer-Based Med. Sys., June 2005, pp. 341–346.
- [15] Y. Mao, Y. Chen, G. Hackmann, M. Chen, C. Lu, M. Kollef, and T. Bailey, "Medical data mining for early deterioration warning in general hospital wards," in IEEE 11th Int. Conf. on Data Mining Workshops (ICDMW), Dec 2011, pp. 1042–1049.
- [16] V. Ukis, S. Tirunellai Rajamani, B. Balachandran, and T. Friese, "Architecture of cloud-based advanced medical image visualization solution," in IEEE Int. Conf. on Cloud Computing in Emerging Markets (CCEM), Oct 2013, pp. 1–5.
- [17] B. Rao, "The role of medical data analytics in reducing health fraud and improving clinical and financial outcomes," in Computer-Based Medical Systems (CBMS), 2013 IEEE 26th International Symposium on, June 2013, pp. 3–3.

- [18] P. Ray, "Home health hub internet of things (H3IoT): An architectural framework for monitoring health of elderly people," in Int. Conf. on Science Eng. and Management Research (ICSEMR), Nov 2014, pp. 1 -3.
- [19] N. Bui and M. Zorzi, "Health care applications: A solution based on the internet of things," in Proc. of the 4th Int. Symposium on Applied Sciences in Biomed. and Com. Tech., ser. ISABEL '11. New York, NY, USA: ACM, 2011, pp. 131:1–131:5.
- [20] W. Zhao, C. Wang, and Y. Nakahira, "Medical application on internet of things," in IET Int. Conf. on Com. Tech. and Application (ICCTA 2011), Oct 2011, pp. 660–665.
- [21] F. Hu, D. Xie, and S. Shen, "On the application of the internet of things in the field of medical and health care," in IEEE Int. Conf. on and IEEE Cyber, Physical and Social Computing Green Computing and Communications (GreenCom), (iThings/CPSCo), Aug 2013, pp. 2053 -2058.
- [22] T. Soyata, R. Muraleedharan, C. Funai, M. Kwon, and W. Heinzelman, "Cloud-Vision: Real-Time face recognition using a Mobile-Cloudlet-Cloud acceleration architecture," in Proceedings of the 17th IEEE Symposium on Computers and Communications (IEEE ISCC 2012), Cappadocia, Turkey, Jul 2012, pp. 59-66.
- [23] G. Nalinipriya and R. Aswin Kumar, "Extensive medical data storage with prominent symmetric algorithms on cloud - a protected framework," in IEEE Int. Conf. on Smart Structures



and Systems (ICSSS), March 2013, pp. 171–177.

- [24] A. F. M. Hani, I. V. Paputungan, M. F. Hassan, V. S. Asirvadam, and M. Daharus, "Development of private cloud storage for medical image research data," in Int. Conf. on Computer and Inf. Sciences (ICCOINS), June 2014, pp. 1–6.
- [25] "World health organization factsheeets: Cardiovascular diseases (CVDs)," online, accessed April 2015. [Online]. Available: http:// www.who.int/mediacentre/factsheets/ fs317/e/
- [26] "World health organization factsheeets: Chronic obstructive pulmonary disease (COPD)," online, accessed April 2015
- [27] "Parkinson's diseast information (mayo clinic website)," online, accessed April 2015. [Online]. Available: http://www.mayoclinic.org diseases-conditions/parkinsonsdisease/basics/definition/con-20028488
- [28] E. Dorsey, R. Constantinescu, J. Thompson, K. Biglan, R. Holloway, K. Kieburtz, F. Marshall, B. Ravina, G. Schifitto, A. Siderowf et al., "Projected number of people with Parkinson disease in the most populous nations, 2005 through 2030," Neurology, vol. 68, no. 5, pp. 384–386, 2007.

- [29] S. Xu, Y. Zhang, L. Jia, K. E. Mathewson, K.-I. Jang, J. Kim, H. Fu, X. Huang, P. Chava, R. Wang, S. Bhole, L. Wang, Y. J. Na, Y. Guan, M. Flavin, Z. Han, Y. Huang, and J. A. Rogers, "Soft microfluidic assemblies of sensors, circuits, and radios for the skin," Science, vol. 344, pp. 70–74, 2014.
- [30] D.-H. Kim, R. Ghaffari, N. Lu, and J. A. Rogers, "Flexible and stretchable electronics for biointegrated devices," Annual Review of Biomedical Engineering, pp. 113–128, 2012.
- [31] O. Olorode and M. Nourani, "Reducing leakage power in wearable medical devices using memory nap controller," in Circuits and Sys. Conf. (DCAS), IEEE Dallas, Oct 2014, pp. 1 -4.
- [32] C. Park, P. Chou, Y. Bai, R. Matthews, and A. Hibbs, "An ultrawearable, wireless, low power ecg monitoring system," in Biomed.l Circuits and Sys. Conf., BioCAS 2006. IEEE, Nov 2006, pp. 241–244.

* * * * *

258